

# Interim Results & Investor Roadshow

Six Months Ended 30 June 2023

Penny McCormick, **CEO** Adam Reynolds, **Chairman** 



### **Disclaimer**

The content of this Presentation has not been reviewed, authorised or otherwise approved by the UK Financial Conduct Authority (FCA) or any other regulatory body.

Reliance on this Presentation for the purpose of engaging in any investment activity may expose an individual to a significant risk of losing all of the property or other assets invested. If you are in doubt about the content of this Presentation and/or any action you should take, you are strongly recommended to seek your own independent financial advice immediately from your stockbroker, lawyer, accountant or other independent financial adviser authorised by the FCA. This Presentation is strictly confidential and may not be reproduced in any form, in whole or in part. Failure to comply with this restriction may constitute a violation of applicable securities laws.

This Presentation contains both historical facts and statements relating to MyHealthChecked plc's ("MyHealthChecked") current plans, estimates, objectives and strategies which are forward-looking statements. Such forward-looking statements involve known and unknown risks, uncertainties and other important factors beyond MyHealthChecked's control that could cause the actual results, performance or achievements of the Company to be materially different from future results, performance or achievements expressed or implied by such forward-looking statements. Accordingly, any reliance you place on such forward-looking statements will be at your sole risk.

The information contained in this Presentation has not been independently or legally verified and is subject to change without notice. No representation or warranty, express or implied, is given as to the accuracy, completeness or fairness of the information or opinions contained in this document and no liability is accepted by MyHealthChecked or any of its directors, members, officers, employees, agents or advisers for any such information or opinions.

This Presentation and the information contained in it do not constitute a prospectus and do not form any part of an offer of, or invitation to apply for, securities. Neither this Presentation, nor any part of it, nor the fact of its use, should form the basis of, or be relied on in connection with, any contract or commitment or investment decision.



### **Table of contents**

Welcome from the Board

Financial performance and future highlights

Operational highlights & cost rationalisation

Portfolio overview

Ambitious delivery

Roadmap to growth

Outlook

**Appendices** 





### **Presenting today**



Skilled commercial professional with several years' leadership experience in the consumer women's health medical device market. Prior to joining MyHealthChecked, Penny was Managing Director of BBI Healthcare, an £11.5m consumer healthcare business providing a branded healthcare portfolio into UK high street and multiple grocery retailers and on-line, and via global channel sales through a network of brand and OEM distributors. During that time Penny grew the business into a highly profitable entity through the restructuring of the commercial team and a global license deal with Bayer, the securing of the license and IP of a key women's health portfolio, and the acquisition of the European manufacturing facility.

#### Penny McCormick, CEO



Former stockbroker with over 35 years' experience within the UK financial services sector and a director of several AIM traded companies: he is currently Chairman of Belluscura PLC (a next generation medical devices firm specialising in portable & light weight oxygen concentrators), Otaq PLC (a technology company involved with aquaculture, geotracking and the offshore oil industry) and Probiotix Health PLC (a life sciences business developing probiotics to tackle cardiovascular disease). He is also a non-executive director of Sosandar Plc an on-line fashion business and is a director of a number of private companies.

Adam Reynolds, Chairman



### Backed by a knowledgeable and diverse Non-Exec Board



**Amber Vodegel** 

**Non-Exec Director** 

Appointed 3<sup>rd</sup> July 2023. Creator of Pregnancy+ App and proven expert in digital transformation and awareness building to drive customer obsession



Lesley Innes

**Non-Exec Director** 

Public and private company board experience with technical skills gained at a senior level at KPMG



Neil Mesher

**Non-Exec Director** 

Philips Senior Vice President Europe and Chair of the Association of British Healthtech Industries Ltd (ABHI) (to August 2023)



Lyn Rees

**Non-Exec Director** 

Executive Director of Novacyt (formerly Yourgene Health). Former CEO and Directorships including Alere, The BBI Group



### Future growth opportunity

#### **PERFORMANCE**

Revenue of **£2.5m** (2022 H1 £9.8m)

Adjusted EBITDA loss of £296k (2022 H1 profit £372k)

Cash balance at the period end was £5m (2022 H1 £7m)

Stocks of £3m (up £1.7m in period)

#### **DYNAMIC SECTOR**

2023 global home diagnostics market estimated at **US\$6.21** billion, 5.2% CAGR\*

Expected to grow to **US\$10.32 billion** by the end of 2033\*

**Embedded** post-COVID behaviour change

Supports **NHS** pressure and customer desire to self-select

Strategic **partnership** opportunities

#### POTENTIAL FOR GROWTH

Excellent portfolio

Cash funded

Debt free

Well-positioned with retail leader

Clear **brand identity** achieved beyond COVID

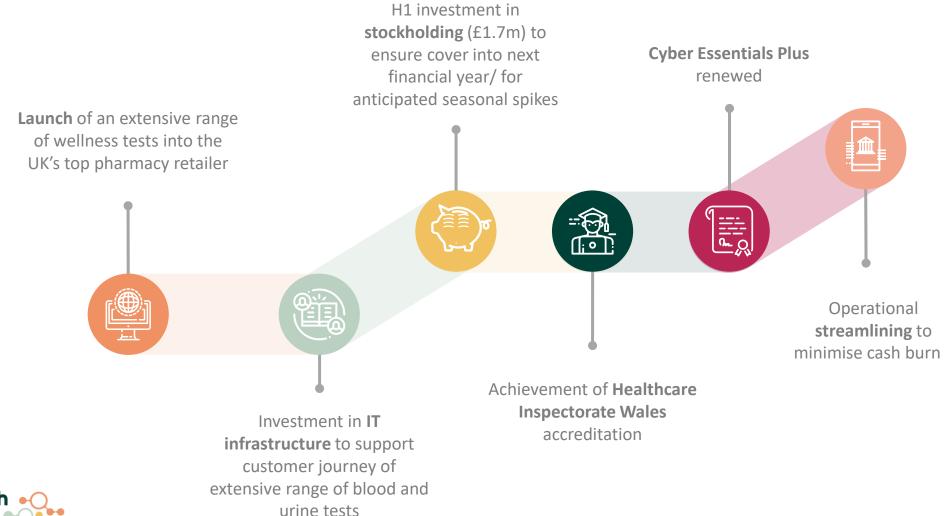
Strengthened **digital** infrastructure







### **Operational highlights**





### Building momentum through a variety of marketing channels

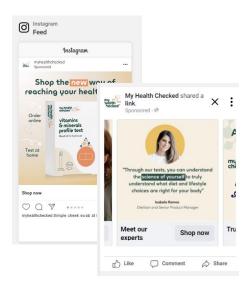
#### **Public Relations**

- Working with an external agency we're focussing on delivering key consumer content in relevant publications
- We're building relationships with key journalists to secure quality coverage across digital and print
- **69 pieces** of coverage since launch
- Reach: **64,722,580**



#### Paid Social (Meta)

- Paid social ads enable targeting to relevant audiences
- Our objective is to drive category awareness and deliver sales leads
- Digital planning underway for 2024



#### **Boots Partnership Marketing**

- Through cross-selling data we're targeting key customers with branded promotional flyers
- Using category and product targeting to deliver display and search advertising on Boots.com
- Building our 'social proof' on Boots.com, using a Boots Review Panellist campaign
- Various initiatives under discussion





### Two strong portfolios underpinning business



#### COVID

USP: Strong supply chain and supplier performance

Seasonal cyclical

**Embedded behaviour: testing** 

Regular media: high awareness

Cash generative and profitable

Well-stocked

#### WELLNESS



Target USP: Best in class customer service and journey

Embryonic: strong partnership opportunities

New category, high growth potential

**Customer needs and behaviour evolving** 


Awareness is currently low, will only grow

New opportunities through strong sales & marketing to accelerate



### **Ambitious delivery**

- 15 tests launched in period
- Multi-sample, multi-platform range of 20 tests
- Medical guidance and supervision provided under Healthcare Inspectorate Wales
- Listing in UK's #1 pharmacy retailer: 801 stores
- Development of codebase more complex healthcare journeys, eg: sexual health tests in accordance with British Association of Sexual Health & HIV (BASHH) guidelines





### Roadmap to growth

#### **SHORT**

Accelerate awareness

Gain customer attention

Maximise activation



#### MEDIUM

Strengthen brand

Realise omnichannel potential e.g.: phlebotomy services

Drive repeat purchase



#### **LONG TERM**

Additional routes to market

Strategic partnerships











### Outlook

- > Strong retail position with drive to:
- > Accelerate current performance
- > Enhance services
- Grow retail footprint
- > Recurring COVID revenue
- > Self-funded development
- > Robust range covering key health areas
- > Lean and efficient
- > Dynamic, embryonic sector with expected growth
- Marketing and customer learnings key in 2024
- > Opportunity to leverage partnerships

Consolidated statement of comprehensive income For the 6 months ended 30 June 2023

**Operating (Loss)/profit** 

(Loss)/profit before income tax

(Loss)/profit for the period

Attributable to owners of the parent



	Unaudited 6 months ended 30 June 2023	Unaudited 6 months ended 30 June 2022	Audited Year ender 31 Decembe 202
Notes	£′000	£'000	£′00
Revenue	2,464	9,832	22,31
Cost of sales	(1,446)	(8,321)	(17,667
Gross profit	1,018	1,511	4,64
Sales and marketing costs	(245)	(282)	(798
Other administrative expenses	(1,158)	(960)	(2,087
Closure of laboratory	-	(153)	(226
Impairment of intangible assets	-	-	(50
Share-based payments	(19)	(104)	2
Administrative expenses	(1,177)	(1,217)	(2,343
Operating (loss)/profit	(404)	12	1,50
Finance payable	(1)	(3)	(5
Interest receivable Impairment of goodwill arising on	50	-	
the acquisition of Nell Health Contingent consideration no longer payable on the acquisition of Nell	-	-	(987
Health Limited	-	1,000	1,00
(Loss)/profit before income tax	(355)	1,009	1,51
Tax credit	36	-	
(Loss)/profit for the period	(319)	1,009	1,51
Attributable to owners of the parent:	(319)	1,009	1,51
(Loss)/earnings per Ordinary Share - basic Fully diluted earnings per Ordinary	(0.61)p	1.95p	2.94
Share	(0.61)p	1.94p	2.92

Consolidated statement of financial position As at 30 June 2023

**Total non-current assets** 

otal current assets

Total assets

**Total current liabilities** 

**Total non-current liabilities** 

Total liabilities

**Net Assets** 

**Total Equity** 



	Notes	Unaudited 30 June 2023 £'000	Unaudited 30 June 2022 £'000	Audited 31 December 2022 £'000
Non-current assets	140123	2 000	2 000	2 000
Property, plant and equipment		118	88	75
Right-of-use assets		63	88	75
Intangible assets		1,397	2,520	1,098
Total non-current assets		1,578	2,696	1,248
Current assets				
Inventories		3,004	711	1,284
Trade and other receivables		537	3,224	1,288
Cash and cash equivalents		5,015	6,995	7,608
Total current assets		8,556	10,930	10,180
Total assets		10,134	13,626	11,428
Current liabilities				
Trade and other payables		1,544	5,094	2,525
Lease liabilities		28	26	29
Total current liabilities		1,572	5,120	2,554
Non-Current liabilities				
Lease liabilities		12	40	24
Total non-current liabilities		12	40	24
Total liabilities		1,584	5,160	2,578
Net assets		8,550	8,466	8,850
Share capital		780	780	780
Deferred shares		-	6,359	6,359
Share premium account		-	16,887	16,887
Capital redemption reserve		-	1,815	1,815
Reverse acquisition reserve		(6,044)	(6,044)	(6,044
Retained earnings		13,814	(11,331)	(10,947
Total equity		8,550	8,466	8,850

### Consolidated statement of cash flows For the 6 months ended 30 June 2023

Adjusted operating (loss)/profit before changes in working capital

Cash (used)/generated in operations

Net cash (outflow)/inflow from operating activities

Net cash flows used in investing activities

Net cash outflows from financing activities

Net change in cash and cash equivalents

Cash and cash equivalents at the end of the period



	Unaudited 6 months ended 30 June 2023 £'000	Unaudited 6 months ended 30 June 2022 £'000	Audited Year ended 31 December 2022 £'000
Cash flows from operating activities			
(Loss)/profit before taxation	(355)	1,009	1,517
Adjustments for:			
Non-cash movement in provisions and accruals	(760)	(1,000)	(1,000)
Depreciation and amortization	89	169	222
Impairment of intangible assets	-	-	1,365
Loss on sale of laboratory assets	-	-	55
Finance income	(50)	-	(3)
Finance expenses	1	3	5
Share-based payments	19	104	(20)
Adjusted operating (loss)/profit before changes in			
working capital	(1,056)	285	2,141
Changes in working capital			
Increase in inventory	(1,720)	(214)	(787)
Decrease/(increase) in trade and other receivables	751	(892)	1,044
(Decrease)/increase in trade and other payables	(221)	1,779	(790)
Cash (used)/generated in operations	(2,246)	958	1,608
Bank interest received	50	-	3
Interest paid	(1)	(3)	(5)
Net cash (outflow)/inflow from operating activities	(2,197)	955	1,606
Investing activities			
Purchase of property, plant and equipment	(45)	(17)	(22)
Purchase of intangible assets	(374)	(296)	(316)
Net cash flows used in investing activities	(419)	(313)	(338)
Taxation			
Research and development tax credit	36	-	-
Cash inflow from taxation	36	-	-
Financing activities			
Repayment of lease liability	(13)	(34)	(47)
Cash outflows from financing activities	(13)	(34)	(47)
Cash outhows from illianting attivities	(13)	(34)	(47)
Net change in cash and cash equivalents	(2,593)	608	1,221
Cash and cash equivalents at the beginning of the period	7,608	6,387	6,387
Cash and cash equivalents at the end of the period	5,015	6,995	7,608

# **Appendix 2 MyHealthChecked at-home genetic panel: DNA tests**



We offer easy, accurate and reliable **DNA home test kits** for heart health, intolerances, vitamins and minerals, weight management and glucose management



Our DNA tests can offer a 'glimpse' into the future, helping identify potential issues that may arise later on in life, and that could be averted by making positive changes to nutrition or lifestyle habits today



Our main goal is to provide recommendations based on the most validated evidence to optimise health by analysing an individual's genetic makeup. We only include genetic variants in our report once they have passed our validation process



By grouping the tests by health concerns, we're able to offer a **lower price** than many of our competitors, ensuring we're accessible to our target market





# **Appendix 3 Essential blood tests providing health insights: Blood kits**



We are bringing to market a range of capillary blood sampling that **covers everything** from heart, liver, kidney, and glucose through to thyroid health



Our lab partner provides bespoke service that draws upon innovative processes and use Roche's automated analysers, the **NHS gold standard methodology**, to improve outcomes for patients.



Our blood tests provide insights that give a 'snapshot' of internal levels of biomarkers that allows health professionals to prescribe **accurate treatment** to either improve or maintain your optimal balance within the body



Our customer interface has been developed with our GPs to ensure the right information is available to patients, **and** their doctors should they wish to share



#### 'Health surveillance' for quick screening: Lateral Flow kits



The Wellness lateral flow test is a quick self-test that provides qualitative indications of your health status with **results in minutes** 



It determines whether or not the amount of certain biomarker in the sample, i.e. Vitamin D, **exceeds a threshold** value by detecting or not the labelled antibody in the test band



Lateral flow tests are particularly effective in identifying if infection is present or giving an indication of the status of a specific biomarker. These results can then inform the next stage – further testing or treatment



